EXPLOSION PROOF REMOTE CONTROL MONITOR

DESCRIPTION:

Remote Control Monitor normally consists of monitor, terminal box, main control panel & remote transmitter. The main control panel controls the vertical and horizontal movement of the monitor, fog/straight stream of the nozzle

FEATURES

- Fog and straight stream
- Main power: 24V AC / 50 (or 60) Hz
- Set consists of: monitor, nozzle, terminal box & control panel
- > Finishing shall be hard anodized



APPLICATION


For total flooding applications Petrochemical plant, Jetty area, Mining region, etc

TECHNICAL DATA

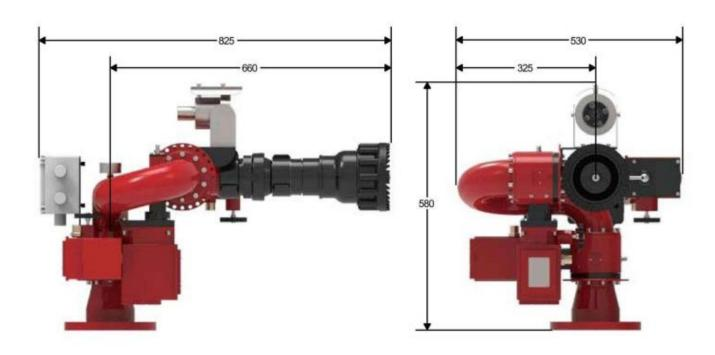
Model	Monitor: SD-EXRM70 Nozzle: SD-EXEN70	
Working pressure	10 bar	
Flow rate	4000 Lpm @ 7bar	
Max. Throw range	75m	
Rotation horizontally	360°	
Elevate vertically	-40° ~ +90°	
Power supply	AC 220V	
Power consumption	Max. 195W	
Max. Fog angle	120°	
Material	Monitor Body: 316 stainless steel Nozzle: 316 stainless steel	
Inlet flange size	4" ANSI 150 Flange	
Explosion proof class	Exd IIB T4 Gb	

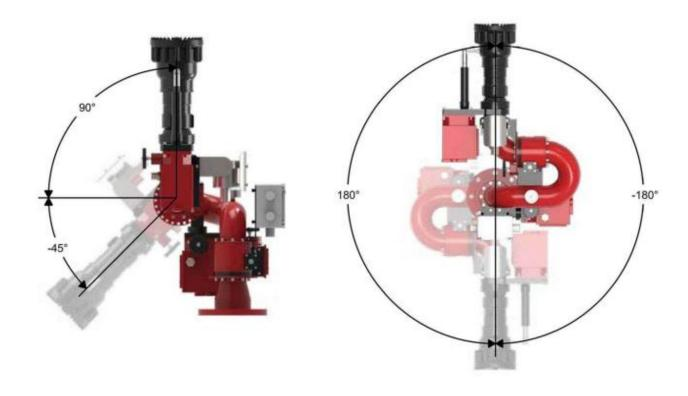
PARTS

Part list of explosion Proof Electrical Control Monitor Consists as below:

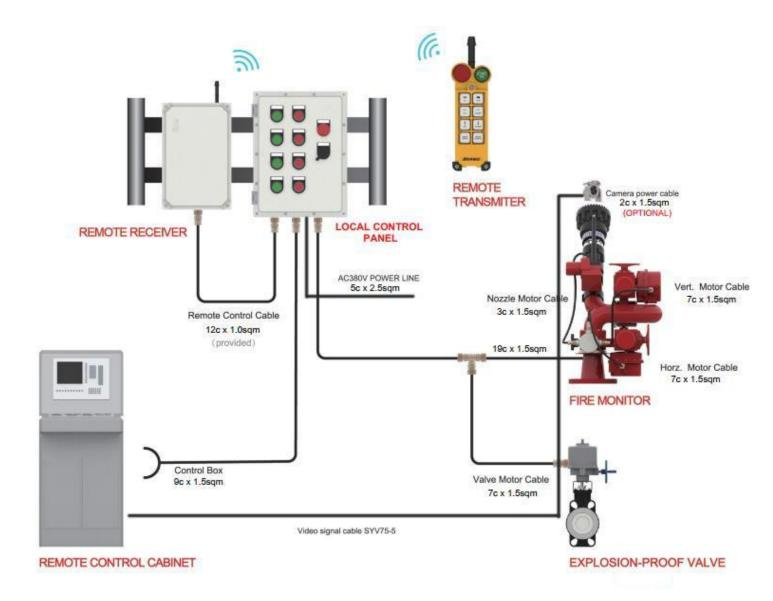


DIMENSION





SYSTEM WIRING DIAGRAM



COMPONENT LIST

NAME	Explosion Proof Monitor Body	Foam/Water Nozzle
IMAGE		
MODEL	SD-EXRM70	SD-EXEN70 - 4000 lpm
	220V AC Electrical motor Explosion Proof Class Exd II B T4 Gb	Explosion Proof Class Exd II BT4 Gb
	SS316 Stainless steel	SS316 Stainless steel
	4"/DN100 Inlet flange	Working Pressure: 10 bar
NAME	Explosion Proof Control Box (Standard)	RC Transmitter (Standard)
IMAGE		
MODEL	SD-EXCB	SD-RCT
	Standard Control Box for Industrial Use	Max. 150 meters RC Distance
DESCRIPTION	IP65 Water proof	IP67 Standard Sealed
NAME	Explosion Proof Control Box (Standard)	Main Control Panel
IMAGE		Canal Canal
MODEL	SD-RCR	SD-CTRL
DESCRIPTION	Max. 150m, IICT4 EX. IP65 water proof	Stainless Steel

In line with shield policy for continuous product development, shield has the right to change specifications without prior notice

NAME	Motor Operated Valve		
IMAGE			
MODEL	EX-DN100		
DESCRIPTION	DC 24V 4 inch / DN100, ANSI #150. R.F FLANGE Material- Body: SS316; Stem: SS316		